

#### It's your Saturday morning ritual. Up before dawn. Meet up with friends. Stop for coffee and bait. Then show the fish who's really in charge.

You're serious about fishing, and so is the 2019 lineup from Starweld. Designed with input from top tournament pros and full-time professional guides who are on the water every day of the year, Starweld models ride on Starcraft's legendary, full-length reverse chine hull for crisp handling and a smooth, dry ride, even in a heavy walleye chop. Starweld lets you choose the length, the layout and the features you want, without breaking the bank in the process.



# BUILT FOR A SOLID DAY ON THE WATER.

#### **BUILT WITHOUT COMPROMISE.**

Fishing boats need to be tough, and that begins with a solid foundation. That's why every Starweld model rides on a high quality, fully welded deep-V hull that's built with heavy-duty, internal torsion beam construction for unmatched strength and durability. We don't cut corners, so every Starweld gets a full-length reverse chine hull that gives you faster planing times and a dry, smooth ride even with a full tournament load. We top that off with a choice of spacious floorplans with massive casting decks and flexible seating options. And we wrap it up with a long list of options that let you rig this boat just the way you want, like a trailerable ratchet cover, a stainless steel 3-step boarding ladder or your choice of the latest electronics — all factory installed.

- 6-7 20 FUSION DC PRO 18 FUSION DC PRO
- 8–9 16 FUSION DC PRO 16 FUSION SC PRO

STAVRIMELD

- 12–13 18 FUSION DC 16 FUSION DC 16 FUSION SC
- 14–15
   20 VICTORY DC

   18 VICTORY DC
   16 VICTORY DC
- 16–17 19 FLEX DC 17 FLEX DC
- 18–19 16 SPARK DC 16 SPARK sc 16 SPARK т
- 20–21 CONSTRUCTION 22–23 OVERVIEW &

COMPARISON

### STANDARD FEATURES

- All-welded Construction with Lifetime Warranty
- Heavy .100 Gauge Hull
- Automotive-inspired Consoles with Speedometer, Tachometer, Volt Meter and Fuel Gauge
- Large, Durable Full Vinyl Bow and Casting Platforms
- 30-gallon Aerated Bow Livewell (20 Pro)
- 25-gallon Aerated Bow Livewell (18 Pro)
- 25-gallon Aerated Stern Livewell (16 Pro)
- Automatic Bilge
- JENSEN MS3A Stereo w/ Bluetooth<sup>®</sup>
- Trolling Motor Panel
- Sea Star Hydraulic Steering (20 Pro & 18 Pro)
- Humminbird Helix 5 Built-in Sonar Unit



#### POPULAR OPTIONS

- 12/24 Volt Trolling Motor
- Battery Charger
- Snap-on Cover
- Trailerable Ratchet Cover
- Bimini Top with Visor (N/A on SC)
- Full Enclosure

- Additional Fishing Seat
- Power Pedestal
- Seat Slider
- Bow Cushion Seat
- Rear Flip-down Bench Seat (16 Only)
- Stainless 3-step Boarding Ladder

Bow Cover

### DESIGNED BY CHAMPIONS

It's called the Pro Series for a reason. Designed with the input of top professional anglers who are on the water nearly every day of the year in every type of weather imaginable, Starweld Pro Series is as good as it gets. Built for big water and serious fishing, each model in our Pro Series cruises on our legendary all-welded, full-length reverse chine hull with its unequalled torsion beam stringer system for exceptional handling and durability. Then we add pro features, like flush-mount electronics, oversized aerated livewells and lockable storage for up to eight rods. Starweld Pro Series gives you everything you need and nothing you don't, so performance that will leave you head over heels doesn't have to cost you and arm and a leg.



# **DESIGNED BY THE PROS**

Colum

18 FUSION DC PRO

# TO OUTPERFORM.







# 20 FUSION DC PRO

- Full Vinyl Floor and Casting Platforms
- Port and Starboard Rod Storage
- 30-gallon Bow Livewell
- Deep Drained Splash Well with Removable Rear Jump Seats for Ultimate Fishability in Rear of Boat
- Lockable In-floor **Rod Storage**
- Hydraulic Steering

#### STATE-OF-THE-ART ANGLER.

Length	Beam	Interior Depth	Transom Height	Dry Weight (lb)	Max. Capacity (lb)	Maximum HP	Fuel Capacity (gal.)	Aluminum Gauge	Length on Trailer	Available Colors
19'5"	92"	31"	25"	1498	1950	175	33	.100"	21'1"	Black





# **18 FUSION** DC PRO

- Full Vinyl Floor and Casting Platforms
- Port and Starboard Rod Storage
- 25-gallon Bow Livewell
- Deep Drained Splash Well with Removable Rear Jump Seats for Ultimate Fishability in Rear of Boat
- Lockable In-floor Rod Storage

YAMAHA

• Hydraulic Steering

## 











SHOWN WITH OPTIONAL SONAR UNIT.

### TAKE OFF, TAKE CHARGE.

Length	Beam	Interior Depth	Transom Height	Dry Weight (lb)	Max. Capacity (lb)	Maximum HP	Fuel Capacity (gal.)	Aluminum Gauge	Length on Trailer	Available Colors
17'4"	90"	26"	25"	1165	1625	150	23	.100"	19'9"	Black





EVAL



- 25-gallon Rear Livewell
- Console with Oversized Speed Tach and Volt Gauges
- Full Vinyl Floor and Casting Platforms
- Full Wrap-around Walk-thru Windshield





STARIN

#### SMALL AND MIGHTY.

Length	Beam	Interior Depth	Transom Height	Dry Weight (lb)	Max. Capacity (lb)	Maximum HP	Fuel Capacity (gal.)	Aluminum Gauge	Length on Trailer	Available Colors
16'6"	82"	25"	20"	925	1365	90	12	.100"	18'4"	Black

# **I6 FUSION SC PRO**

- Console with Oversized Speed, Tach and Volt Gauges
- 25-gallon Rear Livewell
- Lockable Center Rod Storage
- Full Vinyl Floor and Casting Platforms
- Side-mounted Rod Holders
- Side Console for Maximum Floor Space



future .



#### READY. SET. GONE.

Length	Beam	Interior Depth	Transom Height	Dry Weight (lb)	Max. Capacity (lb)	Maximum HP	Fuel Capacity (gal.)	Aluminum Gauge	Length on Trailer	Available Colors
16'6"	82"	25"	20"	925	1365	90	12	.100"	18'4"	Black

# STARMELD



- All-welded Construction with Lifetime Warranty
- Heavy .100 Gauge Hull
- Automotive-inspired Consoles with Speedometer, Tachometer, Volt Meter and Fuel Gauge
- Large, Durable Full Vinyl Bow and Casting Platforms
- Lockable Rod Storage
- 30-gallon Aerated Bow Livewell (N/A on 20 & 18 Victory)
- 19-gallon Aerated Bow Livewell (18 Victory)
- 15-gallon Aerated Bow Livewell (20 Victory)
- Aerated Stern Livewell (Flex & Victory)
- Bow Cushions (Flex & Victory)
- JENSEN MS3A w/ Bluetooth® (N/A on Spark)
- Ski Pylon (Victory)



### POPULAR OPTIONS

- 12/24 Volt Trolling Motor
- Battery Charger
- Sonar Unit
- Snap-on Cover
- Trailerable Ratchet Cover
- Bimini Top with Visor (N/A on SC)



- Full Enclosure (N/A on SC)
- Additional Fishing Seat
- Seat Slider
- Power Pedestal
- Stainless Steel 3-step Boarding Ladder

#### BECAUSE TIME ON THE WATER MATTERS

Do you live for the weekend? So do we. That's why we build every Starweld as if we were building it for ourselves, with a heavy duty, .100 gauge welded aluminum hull that's backed with a lifetime warranty. It's why we focus on features that matter, like a spacious, raised bow casting deck, an oversized aerated live well and plenty of freeboard so there's always ample space for your gear. And because time on the water is best when it's shared with friends and family, we give you the option to personalize your boat with a wide range of options, from an electric trolling motor to electronics upgrades or even a Bimini top.

# **A CUSTOM EXPERIENCE**

# COMES STANDARD.



# 18 FUSION



- Full Vinyl Floor and Casting Platforms
- Port and Starboard Rod Storage
- 30-gallon Bow and 12-gallon Stern Livewell
- Convertible Rear Flip-down Bench
- Lockable In-floor Rod Storage



SHOWN WITH OPTIONAL SONAR UNIT.

#### BUILT FOR "BEST TRIP EVER."

Length	Beam	Interior Depth	Transom Height	Dry Weight (lb)	Max. Capacity (lb)	Maximum HP	Fuel Capacity (gal.)	Aluminum Gauge	Length on Trailer	Available Colors
17'4"	90"	26"	20"	1165	1625	150	23	.100"	19'9"	Black

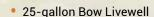
# 16 FUSION

MERCURY

**16 FUSION** 

- Full Vinyl Floor and Casting Platforms
- Convertible Rear Flip-down Split Bench Seat
- Port and Starboard Rod Storage
- 25-gallon Bow Livewell
- Full Wrap-around Walk-thru Windshield





- Full Vinyl Floor and Casting Platforms
- Port and Starboard Rod Storage
- Side-mounted Rod Holders
- Side Console for Maximum Floor Space





SHOWN WITH OPTIONAL SONAR UNIT.

#### THE LIGHTWEIGHT BOAT WITH HEAVYWEIGHT FLAIR.

	Length	Beam	Interior Depth	Transom Height	Dry Weight (Ib)	Max. Capacity (lb)	Maximum HP	Fuel Capacity (gal.)	Aluminum Gauge	Length on Trailer	Available Colors
16 FUSION	16'6"	82"	25"	20"	925	1365	90	12	.100"	18'4"	Black
16 FUSION	16'6"	82"	25"	20"	925	1365	90	12	.100"	18'4"	Black

Starweld uses diurnal EPA certified tanks which may hold less than listed content by approximately 10%.

**16 FUSION** 

# 20 VICTORY

- Console with Oversized Speed, Tach and Volt Gauges
- Full Vinyl Floor and Casting Platforms
- Port and Starboard Lockable Rod Boxes
- Ski Pylon
- Convertible Rear Flip-down Bench
- Removable Bow Cushions for Flexibility
- 15-gallon Bow and 15-gallon Stern Livewell











SHOWN WITH OPTIONAL SONAR UNIT.

### VICTORY IS YOURS.

Length	Beam	Interior Depth	Transom Height	Dry Weight (lb)	Max. Capacity (lb)	Maximum HP	Fuel Capacity (gal.)	Aluminum Gauge	Length on Trailer	Available Colors
19'5"	92"	31"	25"	1498	1950	175	33	.100"	21'1"	White

# 18 VICTORY

**18 VICTORY** 

EVINBUDE (

- Console with Oversized Speed, Tach and Volt Gauges
- Full Vinyl Floor and Casting Platforms
- Port and Starboard Lockable Rod Boxes
- Ski Pylon
- Convertible Rear Flip-down Bench
- Removable Bow Cushions for Flexibility
- 19-gallon Bow and 12-gallon Stern Livewell

16 VICTORY

- Full Vinyl Floor and Casting Platforms
- 30-gallon Bow Livewell
- Console with Oversized Speed, Tach and Volt Gauges
- Port and Starboard Lockable Rod Boxes
- Ski Pylon
- Convertible Rear Flip-down Bench
- Removable Bow Cushions for Flexibility



FEATURES SHOWN HERE ARE FOR 18 VICTORY DC MODEL.

#### ACTION HEROES.

SHOWN WITH OPTIONAL SONAR UNIT.

	Length	Beam	Interior Depth	Transom Height	Dry Weight (Ib)	Max. Capacity (lb)	Maximum HP	Fuel Capacity (gal.)	Aluminum Gauge	Length on Trailer	Available Colors
18 VICTORY	17'4"	90"	26"	20"	1165	1625	150	23	.100"	19'9"	White
I6 VICTORY	16'6"	82"	25"	20"	925	1365	90	12	.100"	18'4"	White

**16 VICTORY** 

- Removable Bow Cushions for Flexibility
- Convertible Rear Flip-down Bench
- Full Vinyl Floor and Casting Platforms
- Port and Starboard Lockable Rod Boxes
- Console with Oversized Speed, Tach and Volt Gauges

## 





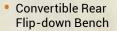
SHOWN WITH OPTIONAL SONAR UNIT.

#### CROWD PLEASER.

Length	Beam	Interior Depth	Transom Height	Dry Weight (lb)	Max. Capacity (lb)	Maximum HP	Fuel Capacity (gal.)	Aluminum Gauge	Length on Trailer	Available Colors
18'5"	92"	28"	20"	1395	1700	150	25	.100"	20'9"	Black







- Full Vinyl Floor and Casting Platforms
- Console with Oversized Speed, Tach and Volt Gauges
- Removable Bow Cushions for Flexibility
- Port and Starboard Lockable Rod Boxes









SHOWN WITH OPTIONAL SONAR UNIT.

### WHEN FISHING COMES FIRST.

Length	Beam	Interior Depth	Transom Height	Dry Weight (lb)	Max. Capacity (lb)	Maximum HP	Fuel Capacity (gal.)	Aluminum Gauge	Length on Trailer	Available Colors
16'4"	90"	26"	20"	1075	1410	115	23	.100"	19'9"	Black



- Full Vinyl Floor and Casting Platforms
- Full Wrap-around Walk-thru Windshield
- Lockable Rod Storage
- 25-gallon Bow Livewell
- Portable Fuel Tank







SHOWN WITH OPTIONAL SONAR UNIT.

### **NOWHERE TO HIDE.**

Length	Beam	Interior Depth	Transom Height	Dry Weight (lb)	Max. Capacity (lb)	Maximum HP	Fuel Capacity (gal.)	Aluminum Gauge	Length on Trailer	Available Colors
16'6"	82"	25"	20"	925	1365	90	Portable Tank	.100"	18'4"	Black

- Full Vinyl Floor and Casting Platforms
- Lockable Rod Storage
- Side-mounted Rod Holders
- 25-gallon Bow Livewell
- Portable Fuel Tank



# **16 SPARK**

## 

## **®YAMAHA**°

- 25-gallon Bow Livewell
- Full Vinyl Floor and Casting Platforms
- Lockable Rod Storage
- Side Console for Maximum Floor Space
- Portable Fuel Tank



#### 

16 SPARK

#### I6 SPARK

### **MORE BOAT, LESS BUCKS.**

	Length	Beam	Interior Depth	Transom Height	Dry Weight (lb)	Max. Capacity (lb)	Maximum HP	Fuel Capacity (gal.)	Aluminum Gauge	Length on Trailer	Available Colors
16 SPARK	16'6"	82"	25"	20"	925	1365	90	Portable Tank	.100"	18'4"	Black
16 SPARK	16'6"	82"	25"	20"	800	1300	60	Portable Tank	.100"	18'4"	Black

## THE INDUSTRY'S BEST WARRANTY. PERIOD.



10



ASK YOUR DEALER ABOUT FACTORY INSTALLED OPTIONS FROM



9

## BUILT & BACKED BY STARCRAFT.



#### All-welded Construction

Every Starweld offers the toughness and reliability of all-welded, marine-grade aluminum construction that's backed by a lifetime warranty on all seams.

#### 2 Premium Console

Starweld consoles are automotive inspired and feature flush-mount sonar graphs along with speedometer, tachometer, voltmeter and fuel gauge.

#### **3** FreshCatch Livewells

Our aerated livewells are timed for convenience and feature a PowerStream nozzle, a single bilge and black thru-hulls. *(See model lineup for location and sizes.)* 

4 **Lockable Rod Storage** provides plenty of secure storage space for your gear and keeps the floor free of obstructions. (See model lineup for infloor, bow, stern, port and starboard locations.)

#### **5** Injection Flotation Foam

On a Starweld, foam is injected, not poured, between the floor and hull — filling all air pockets. This provides greater strength and buoyancy and reduces noise.

#### **6** Aft Casting Platforms

Because Starweld boats are all about fishing, they have the largest aft casting platforms in their class.

#### 7 Torsion Beam Construction

Instead of the flat I-beams you find on many boats, Starweld uses the exclusive Starcraft Torsion Beam Construction (*TBC*) stringer system for exceptional strength and shock absorption.

- 8 Convertible Rear Bench and Stern Seats allow you to quickly go from leisure to fishing.
- 9 Twice-baked Painted Hull

Starweld fully-painted hulls provide showroom looks designed to last for years.

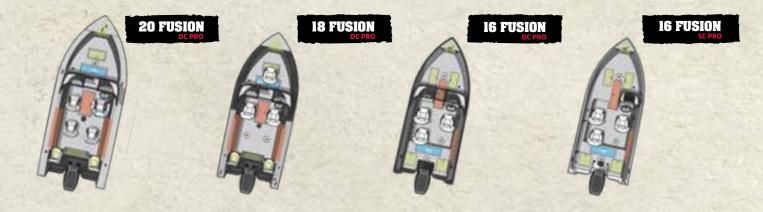
#### **10** Reverse Chine Hull

The Starweld full-length reverse chine hull pushes water down and away from the boat for quicker planing, improved cornering and a smoother, drier ride.

#### 1 Machine-formed Ribs

Our unique machine-formed ribs are stronger and more flexible than the heavy two-ply aluminum used by many competitors.





Standard Hydraulic Steering

Pro Models feature full vinyl floors

### STRATELD THE POWER TO CHOOSE YOUR RIG FOR THE WAY YOU FISH.





2019 MODEL SPECIFICATIONS

#### **THE INDUSTRY'S BEST** WARRANTY. PERIOD.

#### 20 FUSION 18 FUSION 16 FUSION 16 FUSION SC PRO 18 FUSION DC 16 FUSION DC 16 FUSION SC 20 VICTORY DC 18 VICTORY DC 16 VICTORY DC 19 FLEX DC 17 FLEX DC 16 SPARK DC 16 SPARK SC 16 SPARK T DC PRO DC PRO DC PRO 19'5" 17'4" 16'6" 16'6" 17'4" 16'6" 16'6" 19'5" 17'4" 16'6" 18'5" 16'6" 16'6" 16'6" Length 16'4" like Starcraft can offer you this: 92" 90" 82" 82" 90" 82" 82" 92" 90" 82" 92" 90" 82" 82" Beam 82" on hull and structure 31" 26" 25" 25" 26" 25" 25" 31" 26" 25" 28" 26" 25" 25" 25" Interior Depth all components, carpet, 25" 25" 20" 20" 20" 20" 20" 25" 20" 20" 20" 20" 20" 20" Transom Height 20" upholstery and electronics 925 925 1165 925 925 1498 1165 925 1395 1075 925 925 Dry Weight (lb) 1498 1165 800 All parts and labor 1950 1625 1365 1365 1625 1365 1365 1950 1625 1365 1700 1410 1365 1365 1300 Maximum Cap. (lb) second owner 150 90 90 150 90 90 175 150 90 150 115 90 90 Maximum HP 175 60 Portable Portable Portable Fuel Capacity (gal.) 33 23 12 12 23 12 12 33 23 12 25 23 Tank Tank Tank FOLLOW US .100" .100" .100" .100" .100" .100" .100" .100" .100" .100" .100" .100" Aluminum Gauge .100" .100" .100" 21'1" 19'9" 18'4" 18'4" 19'9" 18'4" 18'4" 21'1" 19'9" 18'4" 20'9" 19'9" 18'4" 18'4" 18'4" Length on Trailer

Only a company with the proven history and longevity of a brand

- Limited lifetime warranty
- 6-year warranty on
- Transferable to



YOUR AUTHORIZED STARWELD DEALER:



For the latest news, model updates and other information, please visit **STARCRAFTSTARWELD.COM**.





The specifications of any Starweld boat are subject to change without notice. Overheads are not to scale in this catalog. Printed 12/18



STARWELD PROUDLY OFFERS:









